#### INTRODUCTION to the RECORDER - Grade 5

#### HOLDING THE RECORDER

#### Left Hand on Top!!!

Put your first three fingers on the top three holes on the front of the recorder. Your left thumb covers the hole in the back.

#### Right Hand on the Bottom!!!

Put your right hand fingers on the next four holes on the front of the recorder. Your ring finger and your pinky cover two holes in one space. Your right thumb has no hole to cover and is used to steady the recorder when you play.

#### MAKING A SOUND

To make a sound on the recorder, place the mouthpiece on your lower lip. Just a little goes a long way; blow very gently. Blowing too hard will cause a high squeak

Cover the holes with the <u>Fat</u>, <u>Flabby</u>, <u>Flat</u>, <u>Fleshy part of your <u>Fingerprint</u>. Cover the holes <u>completely</u>. Leaks cause squeaks!</u>

#### HELP! I DON'T KNOW WHERE TO START!

- 1. RHYTHM: Chant the rhythm syllables for the song
- 2. **NOTE NAMES**: Figure out the note names (B,A,G) for the song and *sing* the notation.
- 3. **FINGERINGS**: Review the fingerings for the notes and SINGER (finger + sing) the note names.
- 4. **PLAY THE SONG**: Put the fingerings and the rhythms together to play the song. If it doesn't sound right, start again with step #1.

#### HELPFUL WEBSITES

If you are having trouble, try using the following websites to help you:



#### http://mrskreiss.weebly.com

This is Mrs. Kreiss's web bulletin. You can find many recorder resources here, as well as practice sheets, grading policies, and handouts, and recordings of all the belt songs.



#### www.musick8.com/rkdojo/rkchart.php

This is one of Mrs. Kreiss's FAVORITES! Just click on the note on the staff, and the recorder cartoon shows you the fingering AND plays the pitch.



#### www.musick8kids.com/html/musicgame.php

A game to help you learn your note names. Play Level 1.



www.youtube.com/watch?v=KHk0815iB6U&safety\_mode=true&per sist\_safety\_mode=1&safe=active

A YouTube video that introduces you to playing the recorder.



http://studiokay.com/recorder/Studentsx.html

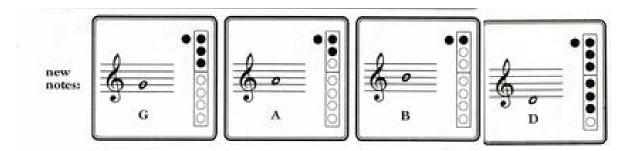
A teacher-created website with helpful hints and new music to try!



http://singtokids.wiki.farmington.k12.mi.us/Recorder+Movies

A teacher-created website with fantastic videos to teach you how to play songs!

My email: kreisskr@northvilleschools.org



## \*\*\*WHITE BELT SONG (Soprano recorder line only)\*\*\*

## **Hot Cross Buns**

Soprano Recorder

Folk song arrangement by K. Kreiss



## **Hot Cross Buns**


Bass line

Folk song arrangement by K. Kreiss



## **Hot Cross Buns**


Folk song arrangement by K. Kreiss



## \*\*\*YELLOW BELT SONG (Soprano Recorder line only)\*\*\*\*

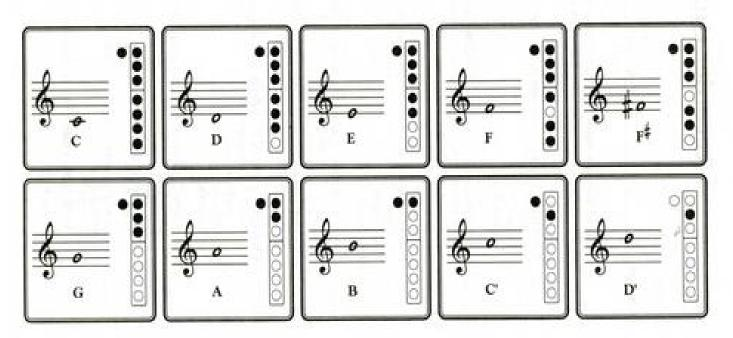
## Pierrot

Traditional Folk Song (arr. by Kristin Slocum Kreiss)



# RECORDER FINGERING CHART

The hole that is outside the box indicates the thumbhole on the back of the recorder. When the circle is black, cover that hole with the correct finger.



© 2000 Plank Road Fubbiling, Inc. \* International Copyright Secured \* All Rights Reserved

## Starlight

CRR #9 Traditional



#### \*\*\*ORANGE BELT SONG\*\*\*\*

Not

## Lucy Locket

Soprano Recorder

Lu - cy Lock - et lost her pock - et. Kit - ty Fisch-er found it.

S. Rec.

\*\*\*NOTE! "Skin and Bones" is in triple meter, so the microbeats are DU da di!!!\*\*\*

was there

pen - ny

## Skin and Bones

it,

on - ly

it.

rib - bons 'round

arr. K. Kreiss Traditional



- 2. She lived down by the old graveyard
- 3. One night she thought she'd take a walk
- 4. She walked down by the old graveyard
- 5. She saw the bones a-layin' around
- 6. She went to the closet to get a broom
- 7. She opened the door and....BOO!

## \*\*\*GREEN BELT SONG (Soprano Recorder part only)\*\*\*

## **BAGE Blues**

#### Soprano Recorder

arr. K. Kreiss

From Diane Gagne's Complete Recorder Resource #12



#### **BAGE Blues**

arr. K. Kreiss

From Diane Gagne's Complete Recorder Resource #12



# Little Shop of Horrors

arr. Cecelia Mac-Smith


Alan Menken



#### \*\*\*PURPLE BELT SONG\*\*\* (Soprano Recorder line only)

## Ho Ho Watanay

Iroquois song



## Taps

Traditional



## \*\*\*BLUE BELT SONG (Soprano Recorder line only)\*\*\*

#### Old MacDonald Had a Farm

Traditional




\*\*\*Once you have finished blue belt, you can pick up the next packet (red through black) in music class\*\*\*

# Jingle Bell Rock

#### Soprano Recorder

J. Beal and J. Boothe (descant by Kristin Slocum Kreiss)



# \*\*\*RED BELT SONG!!! (Soprano Recorder line only\*\*\*

## Hush Little Baby

arr. Kristin Slocum Kreiss Traditional



## \*\*\*BROWN BELT SONG!!!\*\*\*

# Ode to Joy

Ludwig van Beethoven



# \*\*\*BLACK BELT SONGS!!!\*\*\* (note: You must play BOTH songs to receive your black belt!)

## Jingle Bells

arr. Kristin Kreiss James Pierpont



# Camptown Races

arr. Kristin Kreiss Traditional

